Hyundai R25z-9AK

Specifications

ENGINE

Net power 24.9 hp (18.1 kW) at 2,350 rpm Bucket breakout force (ISO) 2,150 kgf / 4,740 lbf Operating weight (canopy) 2,560 kg (5,640 lb) Arm Digging Force (ISO) 1,490 kgf / 3,280 lbf

TRAVEL SYSTEM

Drive method	Full hydrostatic type
Drive motor	Axial piston motor, in-shoe design
Reduction system	Planetary reduction gear
Max. drawbar pull	5,300 kgf (11,700 lbf)
Max. travel speed (high) / (low)	4.3 km/hr (2.7 mph) / 2.4 km/hr (1.5 mph)
Gradeability	35° (70%)
Parking brake	Multi-wet disc

CONTROLS Pilot-pressure-operated joysticks and pedals with detachable lever provide almost effortless and fatigueless operation.

Pilot control	Two joysticks with one safety lever (LH): Arm swing (RH): Boom and bucket with horn (ISO)
Traveling and steering	Two levers with pedals
Engine throttle	Mechanical, cable type

SWING SYSTEM

Swing motor	Axial piston motor
Swing reduction	Planetary gear reduction
Swing bearing lubrication	Grease-bathed
Swing brake	Wet disc
Swing speed	9.1 rpm

COOLANT AND LUBRICANT CAPACITY

(Refilling)	liter	gal
Fuel tank	30.0	7.9
Engine coolant	5.0	1.1
Engine oil	5.7	1.5
Hydraulic tank	27.0	7.1
Hydraulic system	55.0	14.5

WEIGHT (APPROXIMATE)

Operating weight, including 1,945 mm (6' 5") boom, 1,120 mm (3' 8") arm, SAE heaped 0.07 m³ (0.09 yd³) excavator bucket, 250 mm (10") rubber track, lubricant, coolant, full fuel tank, hydraulic tank, 247 kg (540 lb) counterweight and the standard equipment.

Operating weight (canopy)	2,500 Kg (5,640 lb)
Ground pressure (canopy)	0.32 kg / cm ² (4.55 psi)

UNDERCARRIAGE

X-leg type center frame is integrally welded with reinforced box-section track frames. The undercarriage includes lubricate rollers, track adjusters with shock absorbing springs and sprockets, and track chain with triple grouser shoes.

Center frame	X - leg type
Track frame	Pentagonal box type
No. of upper rollers on each side	1
No. of lower rollers on each side	3

Rating over front Rating over side or 360 degree

MODEL			KUBOTA D1305
Туре			Water-cooled, 4-cycle diesel 4 cylinders in line, direct injection, low emission
Rated	SAE	J1995 (gross)	24.9 HP (18.1 kW) at 2,350 rpm
flywheel horsepower	SAE	J1349 (net)	23.2 HP (17.3 kW) at 2,350 rpm
Max. torque			8.3 kgf·m (60.17 lbf·ft) at 1,600 rpm

Bore X stroke	78 mm x 88 mm (3.07" x 3.46")
Piston displacement	1,261 cc (76.9 in³)
Battery	1 x 12V x 58 Ah
Starting motor	12V - 1.4 kW
Alternator	12V - 40 Amp

HYDRAULIC SYSTEM

ΙAΙ	N	Р	U	1P

Туре	Variable-displacement piston pumps + gear pump
Max. flow	2 X 27.6 l/ min (7.3 gpm) + 19.6 l/ min (5.2 gpm) at 2,300 rpm
Sub-pump for pilot circuit	Gear pump

Cross-sensing and fuel-saving pump system

HYDRAULIC MOTORS

	Dalance valve and parking brake		
Swing	Axial piston motor with automatic brake		
RELIEF VALVE SETTING			
Implement circuits	220 kgf/cm² (3,130 psi)		
Travel circuit	220 kgf/cm² (3,130 psi)		
Swing circuit	170 kgf/cm² (2,420 psi)		
Pilot circuit	30 kgf/cm² (430 psi)		

Installed

Two-speed axial piston motor with counter

HYDRAULIC CYLINDERS

Service valve

Boom: 75 x 565 mm (3	8" x 19.7") (2.4" x 16.5") 0 mm (3.0" x 15.7")
----------------------	--

R25Z-9AK Lifting Capacity ISO Condition 2

Boom: 1.945 m (6' 5") / Arm: 1.12 m (3' 8") / Bucket: 0.07 m³ (0.09 yd³) SAE heaped / Dozer down / Rubber track: 250 mm (9.8") / Canopy Type / Counterweight 247 kg (540 lb)

1:44	ins	Lift-point radius									At max. reach					
Lift-point height		1.0m (3.3ft)		1.5m (4.9ft)		2.0m (6.6ft)		2.5m (8.2ft)		3.0m (9.8ft)		3.5m (11.5ft)		Capacity		Reach
m (f		r r														m(ft)
3.0 m	kg									*700	450			*720	430	3.08
9.8 ft	lb									*1,540	1,000			*1,590	950	(10.1)
2.5 m	kg									*680	450			*720	360	3.45
8.2 ft	lb									*1,490	1,000			*1,580	790	(11.3)
2.0 m	kg							*780	600	*740	450	*720	350	*700	320	3.69
6.6 ft	lb							*1,720	1,320	*1,630	980	*1,600	770	*1,550	700	(12.1)
1.5 m	kg					*1,390	820	*1,010	570	*850	430	*770	340	*710	300	3.82
4.9 ft	lb					*3,060	1,800	*2,220	1,270	*1,870	960	*1,700	750	*1,570	650	(12.5)
1.0 m	kg							*1,250	550	*970	420	*830	330	*750	290	3.86
3.3 ft	lb							*2,750	1,220	*2,140	930	*1,830	740	*1,640	630	(12.7)
0.5 m	kg					*1,190	740	*1,420	530	*1,070	410	*880	330	*790	290	3.82
1.6 ft	lb					*2,630	1,640	*3,120	1,180	*2,360	900	*1,940	720	*1,750	640	(12.5)
0.0 m	kg					*1,640	740	*1,480	520	*1,120	400	*890	320	*820	300	3.69
0.0 ft	lb					*3,620	1,630	*3,260	1,160	*2,460	890	*1,970	720	*1,810	660	(12.1)
-0.5 m	kg	*1,220	*1,220	*1,460	1,240	*2,020	740	*1,440	520	*1,090	400			*850	330	3.46
-1.6 ft	lb	*2,680	*2,680	*3,210	2,720	*4,460	1,630	*3,170	1,150	*2,400	890			*1,870	730	(11.3)
-1.0 m	kg	*1,820	*1,820	*2,280	1,250	*1,770	750	*1,280	530	*940	410			*870	390	3.09
-3.3 ft	lb	*4,010	*4,010	*5,030	2,750	*3,890	1,640	*2,820	1,160	*2,070	890			*1,920	860	(10.1)
-1.5 m	kg			*1,900	1,270	*1,280	760	*870	540					*870	540	2.50
-4.9 ft	lb			*4,190	2,800	*2,830	1,680	*1,910	1,190					*1,910	1,190	(8.2)

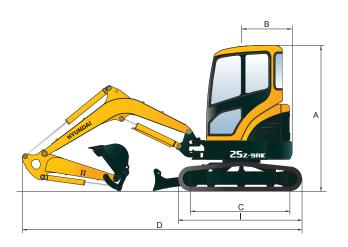
Notes: 1. Lifting capacities are based on ISO 10567.


Lifting capacities of the 9A Series does not exceed 75% of tipping load with the machine on firm, level ground or 87% of full hydraulic capacity.

- 3. The Lift-point is bucket pivot mounting pin on the arm (without bucket mass).
- 4. (*) indicates load limited by hydraulic capacity.

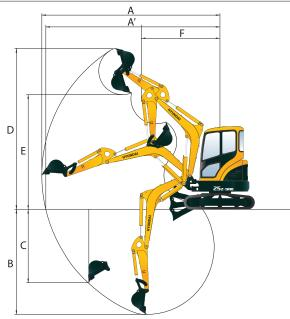
Dimensions & Working Range

R25Z-9AK DIMENSIONS





mm (ft-in)



R25Z-9AK DIMENSIONS

A Overall height of cab	2,550 (8' 2")	E Track shoe width	250 (10")
B Tail swing radius	775 (2' 7")	F Track gauge	1,250 (4' 1")
C Tumbler distance	1,490 (4' 11")	G Overall width	1,500 (4' 11")
D Overall length	4,030 (13' 3")	H Ground clearance	290 (11")

BUCKETS

Сар	acity	Wid	Weight	
SAE heaped	CECE heaped	Without side cutters	With side cutters	vveignt
0.07 m ³ (0.09 yd ³)	0.06 m ³ (0.08 yd ³)	315 mm (12.4")	360 mm (14.2")	115 kg (255 lb)
0.18 m ³ (0.24 yd ³)	0.15 m ³ (0.20 yd ³)	670 mm (26.4")	740 mm (29.1")	170 kg (375 lb)

R25Z-9AK WORKING RANGE

mm (ft·in)

	Boom length	1,945 (6' 5")				
	Arm length	1,120 (3' 8")	1,350 (4' 5")			
Α	Max. digging reach	4,480 (14' 8")	4,680 (15' 4")			
A ¹	Max. digging reach on ground	4,340 (14' 3")	4,540 (14' 11")			
В	Max. digging depth	2,420 (7' 11")	2,645 (8' 8")			
С	Max. vertical wall digging depth	1,460 (4' 9")	1,605 (5' 3")			
D	Max. digging height	4,150 (13' 7")	4,235 (13' 11")			
Ε	Max. dumping height	2,930 (9' 7")	3,030 (9' 11")			
F	Min. swing radius	1,980 (6' 6")	1,970 (6' 6")			

STANDARD EQUIPMENT

Canopy TOPS (ISO 12117) (ROPS ISO 12117-2)

FOG ISO 10262 Level I (FOPS ISO 3449 Level I)

Centralized monitoring

- Engine speed
- Gauges
- Fuel level gauge
- Engine coolant temperature gauge
- Warning
- Fuel level

- Engine oil pressure
- Engine coolant temperature
- Hydraulic oil temperature
- Low battery
- Air cleaner clogging
- Fuel prefilter

Double-acting piping kit (clamshell, etc)

Outside rearview mirror

Fully adjustable suspension seat with seat belt

Console box tilting system (LH)

Two front working lights

Electric horn

Battery (1 x 12 V x 58 AH)

Battery master switch

12-volt power supply

Automatic swing brake

Removable reservoir tank

Water separator, fuel line

Rubber track shoes (400 mm 16") Mono boom (2.9 m / 9' 6")

Wiono boom (2.9 m / 9

Arm (1.48 m / 4' 10") Track rail guard

Starting aid (air grid heater) cold weather

Travel alarm

Quick coupler and piping

Pattern-change lever

Hyundai bucket (0.07 m3 / 0.09 yd3)

Additional counterweight (127 kg / 280 lb)

OPTIONAL EQUIPMENT

ISO standard cabin

Cabin TOPS (ISO 12117) (ROPS ISO 12117-2)

FOG ISO 10262 Level I (FOPS ISO 3449 Level I)

Door and cab locks, universal key (cab only)

Air-conditioner and heater

Radio/USB player with remote (cab only)

Cab features include:

- All-weather steel cab with all-around visibility
- Safety glass windows
- Rise-up type windshield wiper
- Sliding fold-in front window
- Sliding side windowLockable door
- Accessory box and ashtray

Beacon lamp Accumulator

Long arm (1.35 m / 4'5") Tool kit



www.hceamericas.com 6100 Atlantic Blvd., Norcross, GA 30071 TEL (678) 823-7777 FAX (678) 823-7778